

CONVEYOR AND PROCESS BELTS

TECHNICAL DATA SHEET

SILON 25 W NA224 CODE **TYPE**

0	ОМРОЅІТІО	N								
	Material	Non-woven polyester (PET)								
Conveying surface	Thickness	mm in.								
	Surface pattern	Rough								
	Colour	White								
	Coefficient of friction	LF								
SS	Material	Polyester (PET)								
Textile carcass	Plies no.	3								
¥ 8	Weft type	Flexible								
	Material	Non-woven polyester (PET)								
Driving surface	Thickness	mm <i> in.</i>								
	Surface pattern	Rough								
	Colour	White								

Colour White		
TECHNICAL SPECIFICATION	IS	
Total thickness	2.50 mm	0.10 in.
Weight	1.30 kg/m ²	0.27 lbs./sq.ft
Elongation at 1%	10.0 N/mm	57.0 lbs./in.
Max. admissible pull	10 N/mm	57.0 lbs./in.
Temperature resistance (1)		
■ Min.	-20 °C	-4 °F
■ Max Single-z joint	100 °C	212 °F
Max Skived joint	120 ∘ _C	248 °F
(1) use of the belt with limit values may redu	uce its life	
Minimum roller diameter		
■ Knife edge	no	
■ Bending roller - Single-z joint	30 mm	1.2 in.
■ Bending roller - Skived joint	30 mm	1.2 in.
Counter-bending roller	50 mm	2.0 in.
Coefficient of friction on driving s	urface	
Raw steel sheet	0.20 [-]	
■ Laminated plastic/wood	0.25 [-]	
■ Steel roller	0.20 [-]	
Rubberized roller	0.30 [-]	
Max. production width	2000 mm	79 in.

COMPLIANCES

REACH EC 1907/2006 Regulation and Amendments EC 1935/2004 Regulation and Amendments EC 2023/2006 Regulation and Amendments EU 10/2011, 2017/752 Regulation and Amendments FDA (Food and Drug Administration)



FEATURES			
Humidity influence			
Suitable to metal detector	yes		
Permanent antistatic dynamically (UNI EN ISO 21179)	no		
Static conductivity (UNI EN ISO 284)	no		
Conveying on skid bed			
Conveying on rollers	yes		
Conveying on skid bed on top and return	yes		
Troughed conveying	yes		
Swan neck conveying	no		
Inclined conveying	no		
Accumulators belts	yes		
Curved conveyor	no		
Chemical resistances <u>link</u>			

SUITABLE FOR

Food: bread Packaging

Industrial laundries

Food: pizza

NOTES

Due to the product structure, these data represents a guideline only and can be changed without notice.

Issue: 24-07-2009 Last Update: 12-12-2018

DISCLAIMER
The information contained in this document describes the features of the CHIORINO product as tested in a laboratory environment at a temperature of +23 degrees C at 50% relative humidity. It does not necessarily reflect the conditions of industrial use and it does not guarantee the product to be suitable for certain applications. The client remains liable for the proper selection and correct use of the CHIORINO product. CHIORINO cannot be held responsible should damages arise from the use of its products. Necessary alterations to this data can be made without prior notice.



CONVEYOR AND PROCESS BELTS

JOINING TECHNICAL DATA SHEET

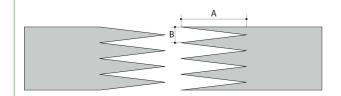
SILON 25 W NA224 CODE **TYPE**

Recommended joining procedure

SINGLE Z - 80 x 20 mm

В

A 80 mm 20 mm



Other joining methods can be used: DIAGONAL SINGLE Z

SKIVED JOINT '1'


Check our general catalogue to get further info on CHIORINO joining methods.

Pressing

P\PL\PLS **Heating press**

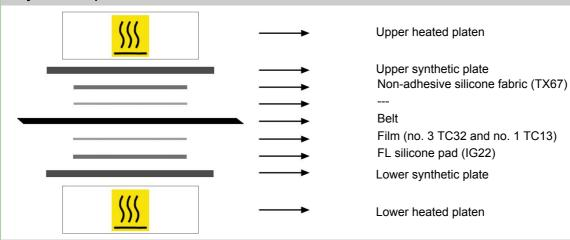
Press settings					
Upper platen temperature	165 °C				
Lower platen temperature	165 °C				
Temperature gauge setting	165 °C				
Curing time in press	3 min.				
Pressure	1,5 bar				
Film	see notes				
Cement					

1. Use the KM330 thermometer to check the effective temperature inside the belt. Place the thermometer gauge as shown by the drawing at side.



- 2. Allow the cooling cycle to be completed before removing the belt from the press.
- 3. A reliable strength of the joint is ensured, providing that temperatures reached by the press are those indicated in the table at side. A periodical inspection of the thermostats is recommended, to make sure they function correctly.

· Layout of components



Notes

- 1. Apply in sequence 3 layers of TC-32 + 1 layer of TC-13 film. PU layer on contact with the belt.
- 2. Space out the ends of 3 mm.

Issued: 06-02-2013 Last Update: 11-12-2017

DISCLAIMER

DISCLAIMER
The information contained in this document describes the features of the CHIORINO product as tested in a laboratory environment at a temperature of +23 degrees C at 50% relative humidity. It does not necessarily reflect the conditions of industrial use and it does not guarantee the product to be suitable for certain applications. The client remains liable for the proper selection and correct use of the CHIORINO product. CHIORINO cannot be held responsible should damages arise from the use of its products. Necessary alterations to this data can be made without prior notice.



CONVEYOR AND PROCESS BELTS

JOINING DATA SHEET

SILON 25 W NA224 CODE **TYPE**

· Recommended joining procedure

SKIVED JOINT '1'



Check our general catalogue to get further info on CHIORINO joining methods.

· Skiving instructions

Skiver	Belt Length		Straight/ diagonal	Cam/	Pulley			Top cover				
	mm	mm	cut	wedge number	T mm	B mm	Thickness adjustment	End stop switch of working plate	T mm	B mm	Thickness adjustment	End stop switch of working plate
B600 A	2,5	40	Diagonal	1-10	15	5	18.95					
B300 SA												

· Guide to the use of adhesives

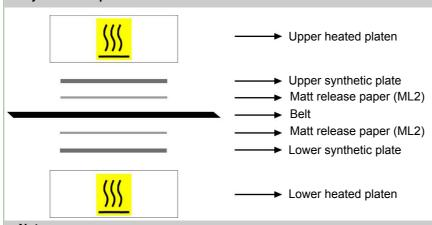
Pour the I hardener with the R cement (pot-life 2 hours).

Apply a thin layer of above mix on both splices.

Let dry for 5 minutes, then match the belt ends, paying attention to align properly. Press according to the instructions shown.

To ensure best joint life it is advisable not to run or tension the belt for 24 hours.

· Layout of components



Press settings						
Upper platen temperature	100 °C					
Lower platen temperature	100 °C					
Curing time in press	15 min.					
Driving torque	30 Nm					
Caaling times						

Cooling time: it is recommended to remove the belt from the press once a temperature of 60/70 degrees C is reached.

Notes

Issue: 30-09-2005 Last Update: 30-01-2014

DISCLAIMER

The information contained in this document describes the features of the CHIORINO product as tested in a laboratory environment at a temperature of +23 degrees C at 50% relative humidity. It does not necessarily reflect the conditions of industrial use and it does not quarantee the product to be suitable for certain applications. The client remains liable for the proper selection and correct use of the CHIORINO product. CHIORINO cannot be held responsible should damages arise from the use of its products. Necessary alterations to this data can be made without prior notice.